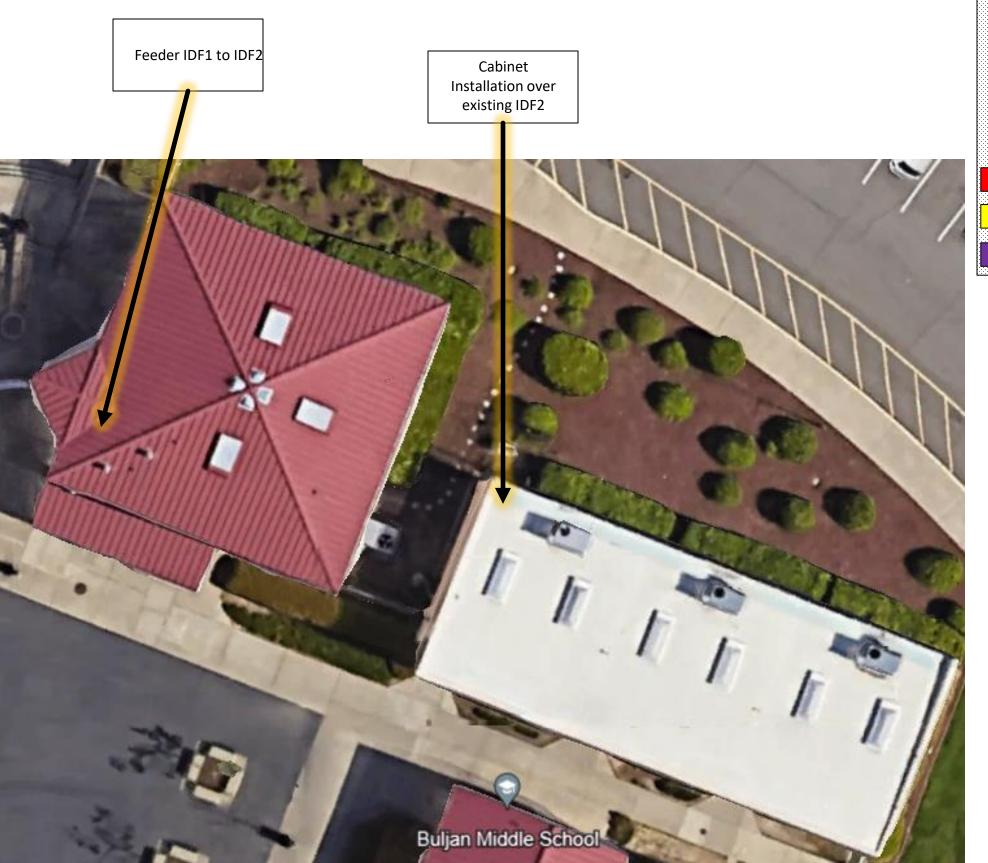
# **NOTES:**

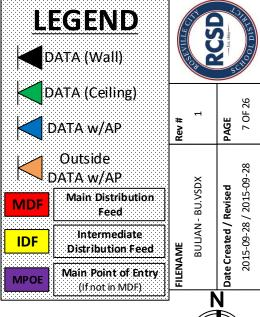
## IDF 2 in Room 1

- ☐ Install a new Panduit Slim Line Cabinet on the N/E Wall in Room 1
- ☐ Include 10' of 2" conduit from ceiling to cabinet including supporting brackets
- ☐ Vendor to install 24 port patch panel into cabinet
- ☐ Install, including terminate 12 new CAT6 cables between IDF and rooms 1-3

### IDF 1 to IDF 2

- ☐ Verify existing fiber between IDF1 and IDF2, reuse if passes tests
- ☐ Splice new pigtails if needed to accommodate placing fiber into newly installed cabinet in IDF 2





E-Rate FY2024

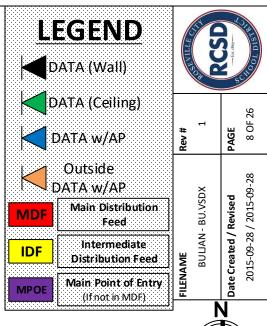
BULJAN MIDDLE SCHOOL

DESCRIPTION

100 Hallissy Drive Roseville CA 95678



# NOTES: IDF 2 in Room 1 IDF 2 ☐ Install a new Panduit Slim Line Cabinet on the N/E Wall in Room 1 ☐ Include 10' of 2" conduit from ceiling to cabinet including supporting brackets ☐ Vendor to install 24 port patch panel into cabinet ☐ Install, including terminate 12 new CAT6 cables between IDF 2 and rooms 1-3 IDF ☐ All cable runs will have 2 data cables each ☐ General location noted in drawing, final placement before work commences ☐ Cables designated with W will be terminated in the ceiling for wireless access (see figure) ☐ All others will be terminated in a vendor provided 1 gang low voltage box where needed ☐ Install new or use existing raceway as needed ☐ Include 30' of raceway in quote to cover BU-CA-BU-W5 costs as needed BU-C6 1 2



E-Rale FY2024

BULJAN MIDDLE SCHOOL
CRIPTION
ERATE FY2024 RFP24-919

100 Hallissy Drive Roseville CA 95678 916-771-1720

TILE




# **NOTES:**

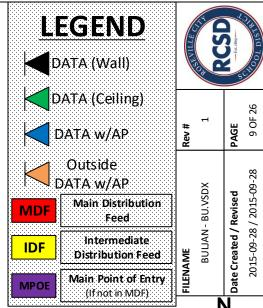
# IDF 5 Room 1

- ☐ Replace existing CAT5 with CAT6 in existing conduit. Use OSP if required
- ☐ Install new 1-Gang on external of building at existing Access Point placement for Data Jack
- ☐ Provide weather proof whip from 1-Gang to the existing Access Point.
- ☐ Existing cable has been tested to be 220'.

### NOTE:

Green Highlight is inside run Purple Highlight is external run in conduit IDF5





**BULJAN MIDDLE SCHOOL** 





# **LEGEND NOTES:** DATA (Wall) New IDF in Room 6 DATA (Ceiling) DATA w/AP ☐ Install a new Panduit Slim Line Cabinet on the **PAGE** 10 OF 26 N/W Wall in Room 6 ☐ Include 5' of 2" conduit from ceiling to cabinet including supporting brackets Outside DATA w/AP ☐ Vendor to install 24 port patch panel into Date Created / Revised 2015-09-28 / 2015-09-28 cabinet ☐ Install, including terminate 12 new CAT6 Main Distribution Feed cables between IDF and rooms 6-8 New IDF in RM 6 MDF Intermediate ☐ Install or use existing raceway as needed IDF Distribution Feed Main Point of Entry MDF to Room 6 (If not in MDF) ☐ Verify if existing CAT6 OSP will pass tests and if able to be placed into newly installed Panduit Cabinet. Quote as Optional ☐ If the existing CAT6 OSP cable fails or isn't movable: E-Rate FY2024 ☐ Install new 62.5 micron fiber between MDF and new cabinet in Room 6 **CIRBY ELEMENTARY SCHOOL**

# NOTES: New IDF in Room 6 Install a new Panduit Slim Line Cabinet on the N/W Wall in Room 6 Vendor to install 24 port patch panel into cabinet Install, including terminate 12 new CAT6 cables between IDF and rooms 6-8 Install or use existing raceway as needed Include 30' of raceway in quote to cover costs as needed MDF to Room 6 Verify if existing CAT6 OSP will pass tests and if able to be placed into newly installed Panduit Cabinet. Quote as Optional

☐ If the existing CAT6 OSP cable fails or isn't

☐ Install new 62.5 micron fiber between MDF and new cabinet in Room 6

movable:

